

Portfolio Managers' Views

5 September 2022 FUND MANAGEMENT DEPARTMENT

MALAYSIA & REGIONAL

The Week in Review (29 Aug-2 Sept 2022) & Our Managers' Views

- **Inflation**: Malaysia's July headline inflation rose by 4.4% YoY, after posting 3.4% in June. The higher inflation was mainly driven by food and non-alcoholic beverages. As at the end of August, consensus have raised the full year 2022 inflation to 3.1% (+30 bps vs. expectations in July) and expect Bank Negara Malaysia to announce another 25bps hike in Overnight Policy Rate (OPR) on September to tame inflation. We are positioned in commodities and banks to benefit from higher inflation and OPR hikes.
- **Banking**: Bank Negara Malaysia's latest July 2022 Banking Statistics indicated system loans grew 5.9% YoY although OPR rose by 50 bps this year. Sell-side analysts believe it may slow to 5% in 2H'22 with more OPR hikes ahead. Moreover, gross impaired loan ratio (GILR) is elevated at 1.85% and we expect GILR to rise further due to high inflation. However, we are not concerned as banks have created sufficient provision for it. Thus, we favour banks with good asset quality and high dividend payout.
- **Plantation**: World Meteorological Organisation (WMO) predicted that the La Nina weather will last until the end of 2022. The prolong hot and dry weather will negatively impact the supply and quality of soybean crop planted in South America and sunflowerseed crop in European Union. With the current global edible oil shortage, a fall in supply will worsen the shortage and provide a positive upside for crude palm oil price. We remain positive on Malaysia upstream CPO planters.
- **Oil**: After the US Fed signaled monetary tightening after last week's Jackson Hole symposium, brent oil price fell almost 6% on concerns of future demand. This was compounded by China's zero Covid policy that saw Chengdu, one of China's megacities, locked down. US and China are the top 2 consumers of oil. We view these as temporary as oil supply in global markets remains tight. As such, we remain invested in the upstream oil producers in Malaysia and regionally.
- **Semiconductor:** Powerchip Semiconductor Manufacturing Corporation and Vanguard International Semiconductor Corporation, the mature node wafer fabricators have decided to delay their expansion plans as their customers have scaled down and even cancelled orders. Wafers are a key raw material in the production of all chips. This news signals an impending weakness in end demand that will eventually flow downstream in the tech supply chain. We are underweight on the sector.
- **Fertiliser**: The fertiliser production shortage has exacerbated since last week. Reports suggest that 2/3 of Europe's fertiliser production has been curtailed by soaring gas prices. Natural gas is used as a feedstock and as an energy source in the production of fertilisers. This is negative for agricultural production. However, our funds are positioned to benefit from higher fertiliser prices and lower agricultural production.

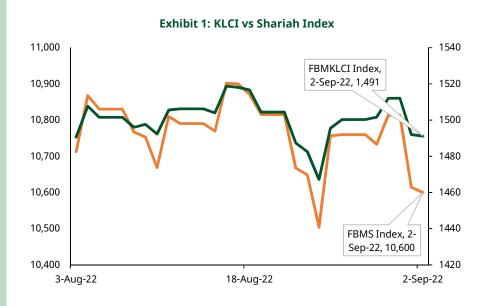
MALAYSIA & REGIONAL (cont') The Week in Poviow (20 Aug. 2 Sept. 2022) & Our Mar

The Week in Review (29 Aug-2 Sept 2022) & Our Managers' Views

- **Gas & Coal**: Russia's energy giant, Gazprom has halted the supply of gas into Europe indefinitely. This is believed to be in response to the imposition of a price cap on Russia's oil exports by the G7 countries. Gazprom supplies c.40% of Europe's gas needs to heat up households and power up factories. Regional coal producers will benefit from higher coal prices this as Europe seeks alternative energy sources. Regional funds are currently invested in upstream coal producers.
- **Tech**: Following the US Jackson Hole symposium, US Treasury yields rose by 15 bps WoW after Fed officials guided for more aggressive rate hikes to combat inflation. Further, it has gained 62 bps since the intra-quarter low of 2.5732, tail-spinning the tech sector's returns. Last week, tech was the worst performing sector, falling 3.5% in Malaysia and 5.7% in the region. Our funds remain underweight in this sector.
- Flow & Valuation: KLCI remains cheap at a 2022 price-earnings ratio ("PER") of 14.4x (-1.0 standard deviation, below its 5Y average of 16.1x). Its price-to-book ratio of 1.50x (below the 5Y average of 1.55x), dividend yield of 4.1% (above its 5Y average of 3.6%) and 16.9% premium against the Asia ex-Japan PER (at the low end of its 5Y average) are also supportive for the Malaysian market, as evidenced by the net foreign flows of US\$43m last week, the second highest in ASEAN.

MALAYSIA MARKET REVIEW

Regional volatility weighed on Bursa, after the US Jackson Hole symposium



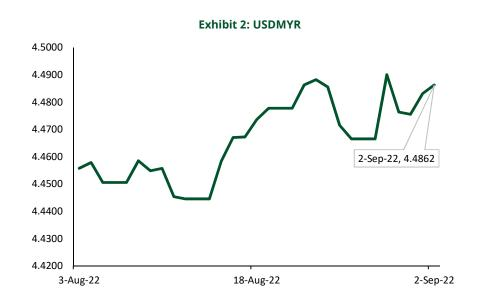
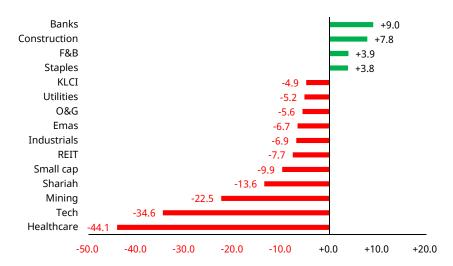


Exhibit 3: Sector Performances Week-to-Date (%)



Exhibit 4: Sector Performances Year-to-Date (%)



MALAYSIA VALUATIONS

Remains attractive historically and versus the region

Exhibit 5: MY's Premium/Discount (%) to ASEAN & Asia (on Current PER, %)

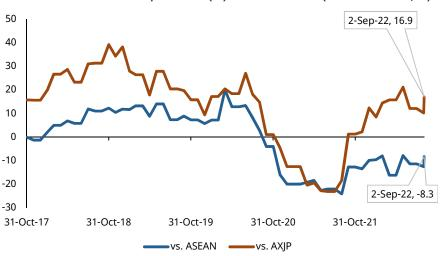


Exhibit 6: KLCI's 2022 Price-Earnings Ratio (PER, x)

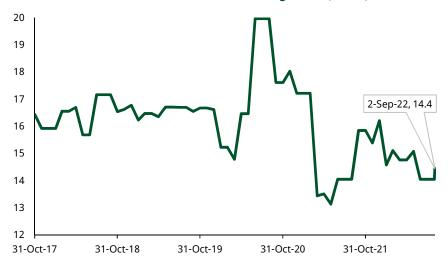


Exhibit 7: KLCI's Price-to-Book Ratio (PBR, x)



Exhibit 8: KLCI's Dividend Yield (DY, %)



Source: Bloomberg, based on consensus estimates

REGIONAL MARKETS REVIEW

Lower after US Jackson Hole that signalled more aggressive rate hikes ahead

Exhibit 1: Country Performances Week-to-Date (%)



Exhibit 2: Country Performances Year-to-Date (%)



Exhibit 3: Sector Performances Week-to-Date (%)

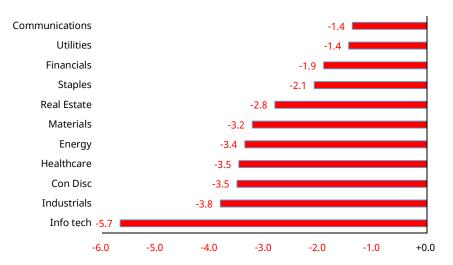


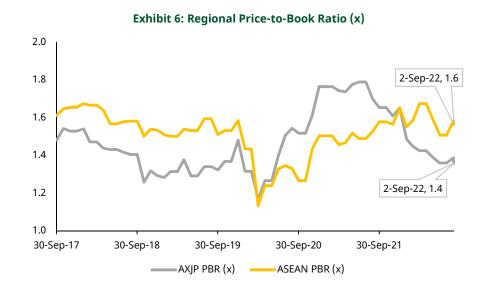
Exhibit 4: Sector Performance Year-to-Date (%)

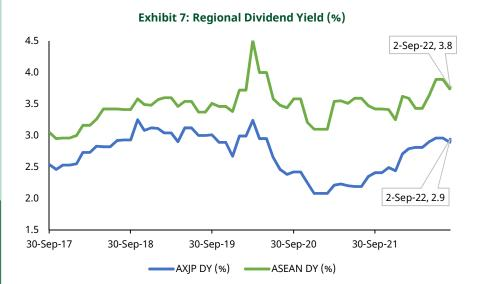


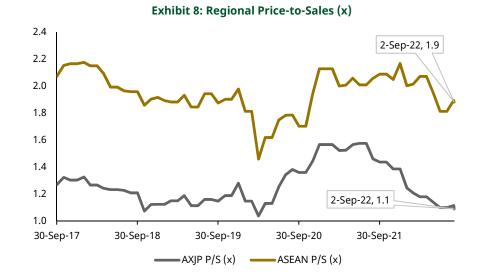
REGIONAL VALUATIONS

The Asian region is trading near historical lows. ASEAN offers attractive yields









FOREIGN FUND FLOWS

For the week, Malaysia was a 2nd highest recipient of flows into ASEAN

Exhibit 9: Selected ASEAN Equity Markets (Net USD mil)

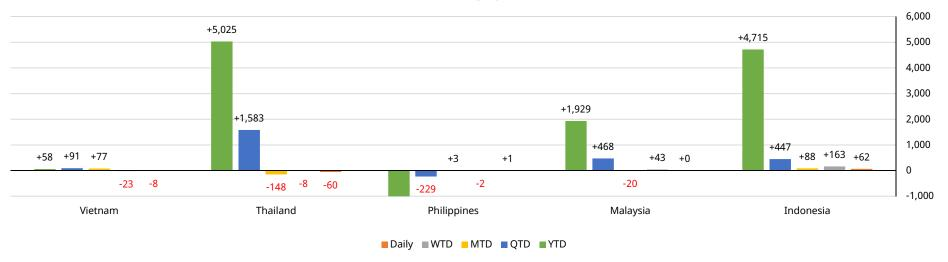
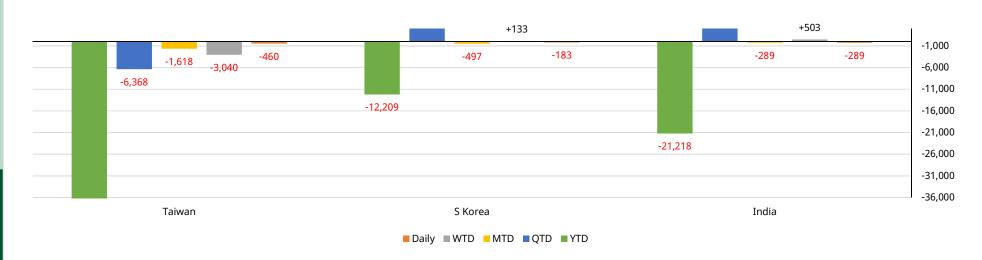


Exhibit 10: Selected North and West Asian Markets (Net USD mil)



กร

DISCLAIMER

This document is prepared for general circulation and for information purposes only and under no circumstances should it be considered or intended as an offer to sell or a solicitation of an offer to buy the securities referred to herein. Investors should note that values of such securities, if any, may fluctuate and that each security's price or value may rise or fall. Opinions or recommendations contained herein are in form of technical ratings and fundamental ratings. Fundamental ratings include various financial data from the income statement, balance sheet, and cash flow statement items such as sales, profit, all important ratios, cash flows, working capital, cash conversion cycle and etc. over the past quarters and years. Technical ratings may differ from fundamental ratings as technical valuations apply different methodologies and are purely based on price and volume-related information extracted from the relevant jurisdiction's stock exchange in the equity analysis. Accordingly, investors' returns may be less than the original sum invested. Past performance is not indicative of future performance. This document is not intended to provide personal investment advice and does not take into account the specific investment objectives, the financial situation and the particular needs of persons who may receive or read this document. Investors should therefore seek financial, legal and other advice regarding the appropriateness of investing in any securities or the investment strategies discussed or recommended in this document. The information contained herein has been obtained from sources believed to be reliable but such sources have not been independently verified by Astute Fund Management Berhad ("AFMB") (formerly known as Apex Investment Services Berhad) and consequently no representation is made as to the accuracy or completeness of this document by AFMB and it should not be relied upon as such. Accordingly, AFMB and its officers, directors, associates, connected parties and/or employees (collectively, "Representatives") shall not be liable for any direct, indirect or consequential losses or damages that may arise from the use or reliance of this document. Any information, opinions or recommendations contained herein are subject to change at any time, without prior notice. This document may contain forward-looking statements which are often but not always identified by the use of words such as " anticipate", "believe", "estimate", intend", "plan", " expect", "forecast", "predict" and "project" and statements that an event or result "may", "will", "can", "should", "could " or "might" occur or be achieved and other similar expressions. Such forward-looking statements are based on assumptions made and information currently available to us and are subject to certain risks and uncertainties that could cause the actual results to differ materially from those expressed in any forward-looking statements. Readers are cautioned not to place undue relevance on these forward looking statements. AFMB expressly disclaims any obligation to update or revise any such forward-looking statements to reflect new information, events or circumstances after the date of this publication or to reflect the occurrence of unanticipated events. AFMB and its officers, directors and employees, including persons involved in the preparation or issuance of this document, may, to the extent permitted by law, from time to time participate or invest in financing transactions with the issuer(s) of the securities mentioned in this document, perform services for or solicit business from such issuers, and/or have a position or holding, or other material interest or effect transactions, in such securities or options thereon, or other investments related thereto. In addition, it may make markets in the securities mentioned in the material presented in this document. One or more directors, officers and/or employees of AFMB may be a director of the issuers of the securities mentioned in this document to the extent permitted by law. This document is prepared for the use of AFMB clients, consultants or Representatives and may not be reproduced, altered in any way, transmitted to, copied or distributed to any other party in whole or in part in any form or manner without the prior express written consent of AFMB. AFMB and its Representatives accepts no liability whatsoever for the actions of third parties in this respect. This document is not directed to or intended for distribution to or use by any person or entity who is a citizen or resident of or located in any locality, state, country or other jurisdiction where such distribution, publication, availability or use would be contrary to law or regulation. This document is for distribution only under such circumstances as may be permitted by applicable law. The securities described herein may not be eligible for sale in all jurisdictions or to certain categories of investors. Without prejudice to the foregoing, the reader is to note that additional disclaimers, warnings or qualifications may apply based on geographical location of the person or entity receiving this document.

This document has not been reviewed by the Securities Commission Malaysia ("SC"), Federation of Investment Managers Malaysia ("FIMM") and Employees Provident Fund ("EPF"). The SC, FIMM and EPF are not liable for this document and are not in any way associated with this document. The SC, FIMM and EPF are not responsible for the contents herein and do not make any representation on the accuracy or completeness of this document, either in whole or in part.

Data, charts and news sources are derived from Bloomberg. Portfolio Managers' Views are from Astute Fund Management Berhad.